

# Study guide for Blackboard

mobile version

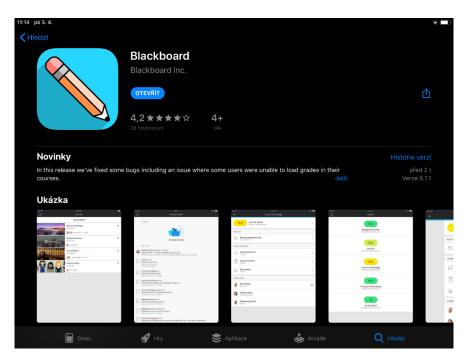
## **Content:**

DOWNLOAD AN APPLICATION	3
LOGIN TO APPLICATION	4
Courses	6
OTHER APPLICATION OPTIONS	

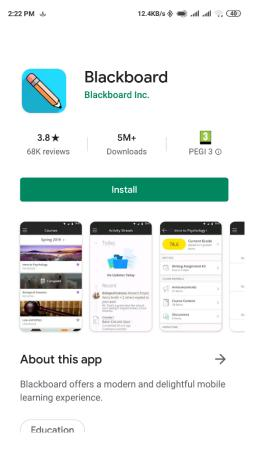
#### **DOWNLOAD AN APPLICATION**

Students application is available for download in AppStore or Google Play. Open your application store and type: "Blackboard"

#### **AppStore**




#### **Google Play**

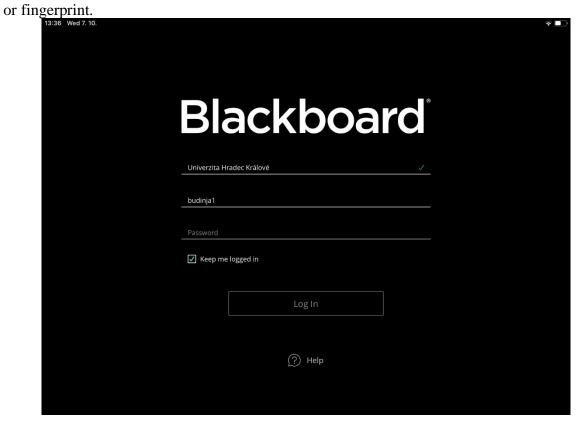


#### **LOGIN TO APPLICATION**

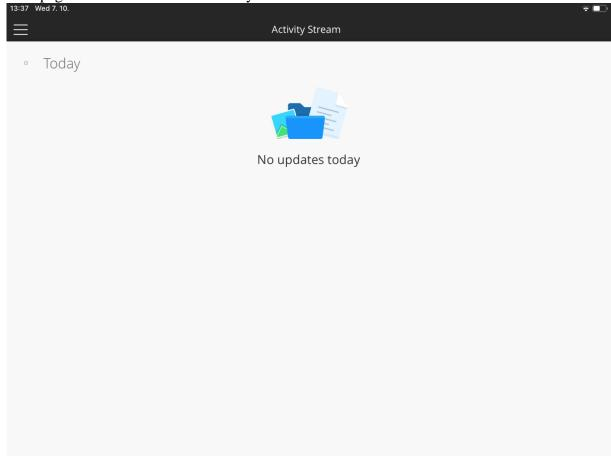
First think after app installation is choose the right university. You have to search: "Univerzita Hradec Králové".



Student must sign in with UHK account. You can save credentials and log in only via TouchID or fingerprint



First page shows latest student activity across all courses.



You can find menu on the left upper site.

Activity Stream – homepage with latest activities

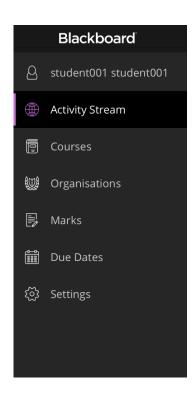
Courses – list of student's courses

Organisations – access to internal organizations in courses

Marks – marks overview for all subjects

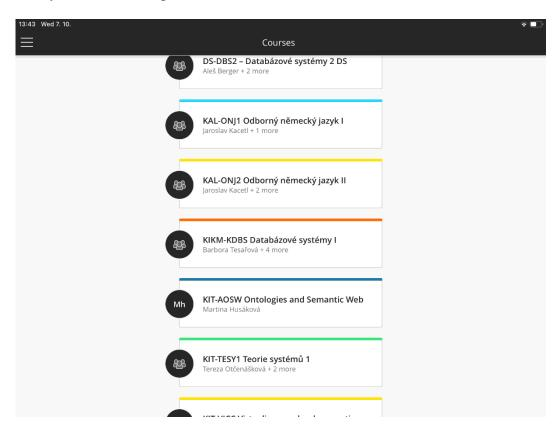
Due Dates – overview of deadlines for submit seminar paper

Settings – application settings

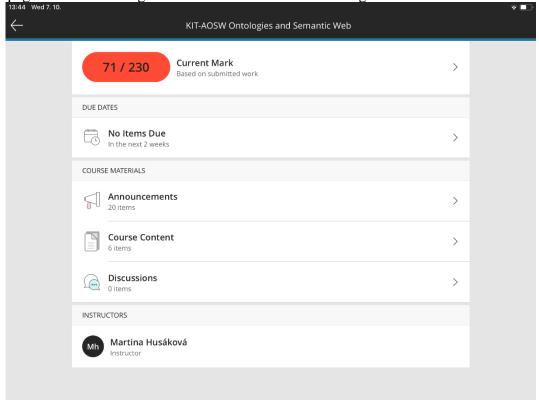


### **Courses**

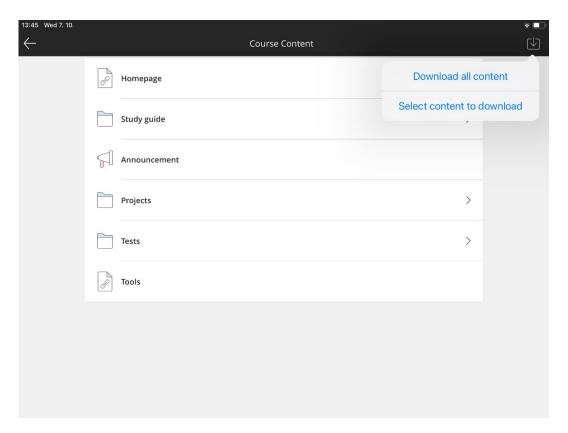
Courses overview. Each course starts with shortcut of subject and then name of course. If you tap on every course, it will open course content.



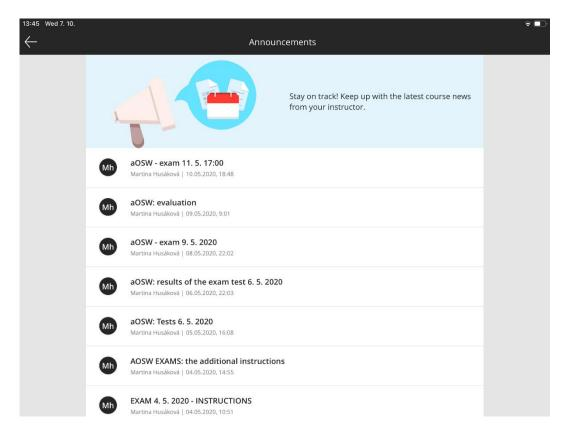
Homepage of course with grade overview and all course categories.



Course content is available for download locally to the mobile device. It brings possibility to read all materials from course even without internet connection.




Here is summarize of all announcements that teachers add to their courses.



#### **OTHER APPLICATION OPTIONS**

Application has overview of marks at one place 13:46 Wed 7. 10.



Application settings
13:46 Wed 7. 10.

